

HEALTH INSURANCE RATES



3 SIGNIFICANT FACTORS



Increased Costs

New Medications / New Uses

PA 152 Hard Cap



COSTS

Things. Cost. More.

Eggs

Airplane Tickets

Vehicles

Healthcare Services




NEW MEDICATIONS NEW USES

GLP-1's - \$1,300/mo. Diabetes

Weight loss
Alzheimer's
Parkinsons
Cardiovascular issues
Sleep Apnea
Kidney Disease......

New = No Generics



PA 152 HARD CAP

Publicly Funded Health Insurance Contribution Act

 Sets a limit on the amount a public employer may contribute to a medical benefit plan.

 Genesee County negotiated with our Unions, the Hard Cap option.







PA 152 HARD CAP

 Allows employer to pay up to the Hard Cap.

- Cap set by the Michigan Department of Treasury.
 - Medical Care Component of the US Consumer Price index


HISTORY OF PA 152 INCREASES

2017	3.3%	2021	3.3%
2018	3.4%	2022	3.7%
2019	1.9%	2023	1.3%
2020	2.0%	2024	4.1%





2025 HARD CAP INCREASE



0.2% increase from 2024 rates



2025 HEALTHCARE COSTS



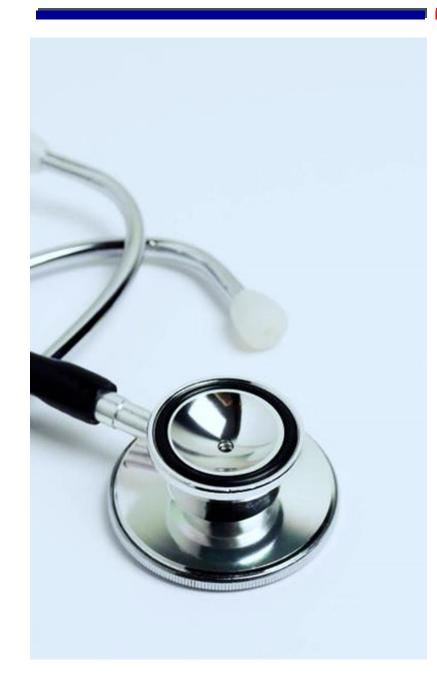
Genesee County 13.29%



Other Public Employers 15-20%



HISTORIC MONTHLY EMPLOYEE CONTRIBUTIONS												
	2025	2024	2023	2022	2021	2020	2019	2018	2017	2016		
ASR Buy-Up												
Single	\$126.23	\$37.23	\$45.68	NA								
2-Person	\$263.99	\$77.86	\$95.53	NA								
Family	\$344.27	\$101.53	\$124.58	NA								
ASR Base												
Single	\$31.59	\$0.00	\$0.00	NA								
2-Person	\$66.07	\$0.00	\$0.00	NA								
Family	\$86.16	\$0.00	\$0.00	NA								
BCBSM												
Single	NA	NA	NA	\$235.83	\$40.16	\$127.88	\$72.56	\$36.52	\$83.88	\$134.62		
2-Person	NA	NA	NA	\$492.09	\$83.16	\$306.92	\$145.12	\$73.06	\$167.75	\$269.22		
Family	NA	NA	NA	\$645.47	\$111.20	\$383.64	\$198.08	\$99.72	\$228.99	\$367.48		
НАР НМО												
Single	NA	NA	NA	\$0.00	\$0.00	\$18.12	\$23.14	\$41.06	\$71.14	\$79.28		
2-Person	NA	NA	NA	\$0.00	\$0.00	\$43.50	\$46.28	\$82.08	\$142.23	\$158.50		
Family	NA	NA	NA	\$0.00	\$0.00	\$54.38	\$62.18	\$112.06	\$194.16	\$216.36		
HAP PPO												
Single	NA	NA	NA	\$7.98	\$0.00	\$30.78	\$53.50	\$80.18	\$107.24	\$116.86		
2-Person	NA	NA	NA	\$16.69	\$0.00	\$73.88	\$107.02	\$160.34	\$214.44	\$233.68		
Family	NA	NA	NA	\$21.77	\$0.00	\$92.36	\$146.08	\$218.86	\$292.71	\$318.98		
Hard Cap Increase	0.20%	4.10%	1.30%	3.70%	3.30%	2.00%	1.90%	3.40%	3.30%	2.50%		



HEALTHCARE COALITION

- Collaborative Approach
- Monitoring Trends and Utilization
- Evaluating Options

GOAL

Maintain meaningful healthcare

at an affordable cost

